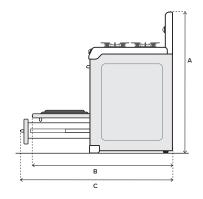
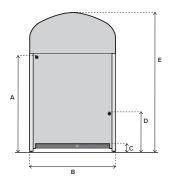


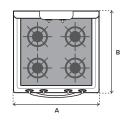
Α	Height to top of crown	49"
В	Depth	28 ½"
С	Depth including handles	30 ½"



Α	Height to top of crown	49"
В	Depth with oven door open 90°	47"
С	Depth with drawer open fully	50 1 /8"



Α	Height to top of cooking surface	36"
В	Width	30 ¼"
С	Gas connection 1956 centered on range just above floor level, 2" in from back of range	
D	Power cord placement 12" above floor on left side	
Е	Height to top of crown	49"



Α	Width	30 1/4"	
В	Depth	28 ½"	
Burner configuration:			
	Front (L to R): 12,00 BTU, 15,000 BTU		
	Rear (both): 8,000 BTU		



OVEN	
Fuel	Gas - LP or Natural
Capacity (cu. ft.)	4.0
Width	25
Height	16"
Depth	16 5/16"
Delayed Start Baking/Cleaning	Yes
Variable Temperature Broil	Yes
Door-Activated Light with Override	Incandescent
Commercial-Grade Plated Racks	Yes
True Convection	not available

RANGETOP	
Gas: Sealed Surface Burners with cast grates	Yes
8,000 BTU Gas Burners (Rear)	2
15,000 BTU Gas Burners (Front Left)	1
15,000 BTU Gas Burners (Front Right)	1
Electronic Spark with Re-ignition	Yes
POWER RATING	
Power Rating - Natural Gas (BTUS)	59,000
Power Rating - Liquid Propane (BTUs)	53,100
Power Rating - Oven Burner NG (BTUs)	16,000
Power Rating - Oven Burner LP (BTUs)	14,400
Power Source (208 to 250V) appliance rating	110V-10A
SHIPPING WEIGHT	
	325 lbs

